

MODEL 4781-15

NAPKIN DISPOSAL UNIT

www.bradleyaustralia.com



PRODUCT FEATURES:

- Satin finish stainless steel

Overall Dimensions 203mm W x 292mm H x 105mm D

PRODUCT DATA:

CONSTRUCTION:

Fabricated of type 304 (18-8), 22 gauge stainless steel with exposed surfaces in architectural satin finish. All welded construction with rounded front corners. Bottom equipped with lock and heavy duty stainless steel piano hinge.

COVER: Fabricated of type 304 (18-8), 22 gauge stainless steel with exposed surfaces in architectural satin finish. Heavy duty stainless steel piano hinge.

OPERATION:

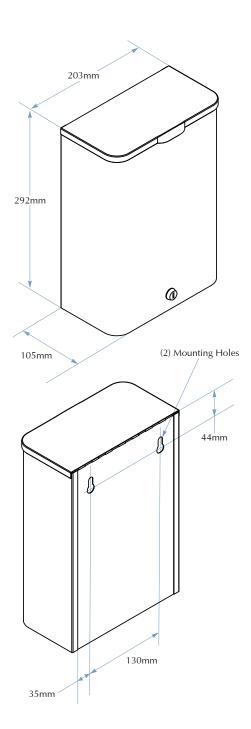
Bottom opens for removal of waxed paper liner. Additional liners available from Bradley Australia.

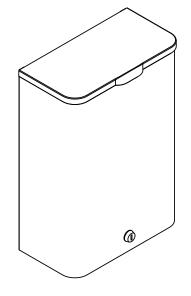
INSTALLATION:

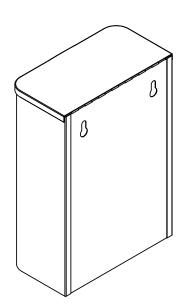
Secure to wall or partition with mounting screws (included) at holes provided.

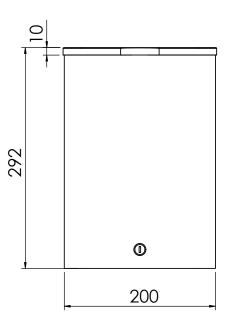
GUIDE SPECIFICATION:

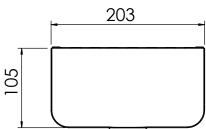
Surface mounted napkin disposal shall be fabricated of type 304(18-8), 22 gauge stainless steel with exposed surfaces in satin finish. Top attached by piano hinge. Bottom hinge for easy servicing.

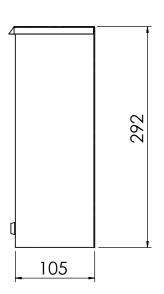












Bradley customised excellence	
DWG NO. 4781-15	
APPROVED BY:	
Proudly customised design please approve	SCALE:1:5